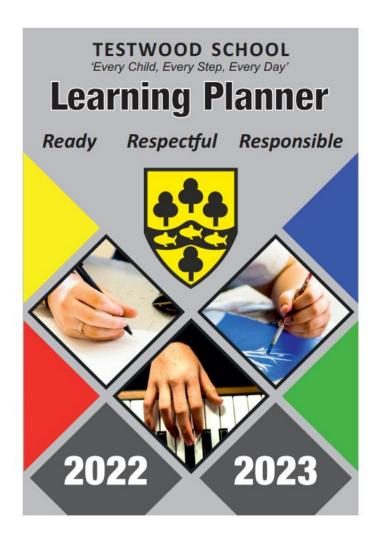
Tutor Time Information

For starting in September 2022

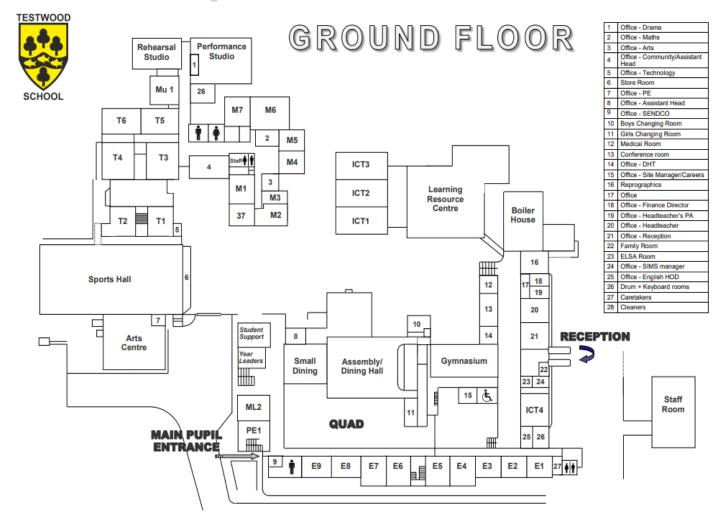


Student Planner





School Map



Timetable Example

	1Mon	1Tue	1Wed	1Thu	1Fri
1	7x/Tel	7xy/Fr5	7x/Ma2	7xy/Mu5	7xy/Dr5
	Mrs RBrown	Ms MKingsbur	Mr D Murphy	Mr C Byrne	Mrs A Barnes
	T6	ML4	M2	MU1	Performance Str
2	7x/En2	7xy/Ar5	7x/Sc2	7xy/Hi5	7x/Pe2
	Mrs E A Hansfo	Mrs R.Hickman	Miss M Chadwi	Mrs T Leyman	Miss K Barbour
	E6	A3	S1	H2	Sports Hall 1
3	7x/Se2	7x/Pe2	7x/Itl	7x/Ma2	7xy/Hi5
	Miss M Chadwi	Mrs RBrown	Mr J J W Locky	Mr A Hindle	Mr N Gilbert
	S1	Sports Hall 1	IT2	Ml	H3
4	7x/Ma2	7x/Ma2	7xy/Fr5	7x/En2	7xy/Ge5
	Mr A Hindle	Mr A Hindle	Ms MKingsbur	Mrs J A Pitman	Mr R J Gale
	M1	Ml	ML4	LIBB	G2
5	7x/En2	7x/Sc2	7xy/Ge5	7xy/Ep5	7x/En2
	Mrs E A Hansfo	Miss M Chadwi	Mr R J Gale	Mr JBooker	Mrs M Fox
	E6	S1	G2	RE2	E6

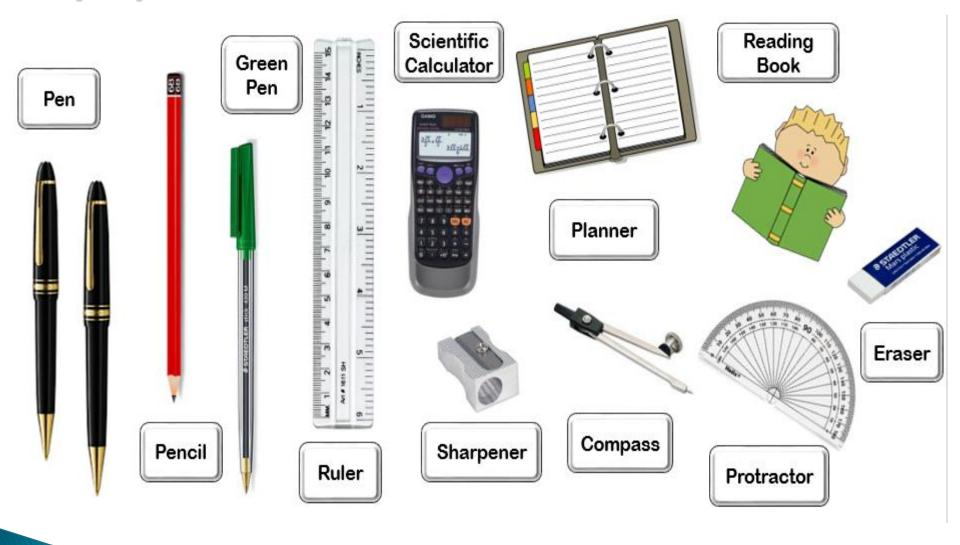


Tutor Time Morning Rota

Monday	Silent Reading Student Planner					
Room	М3	E2	S8	M5	M2	T6
Tuesday	Weekly Points					
Room	M3	E2	S8	M5	M2	T6
Wednesday	Literacy Numeracy	Literacy Numeracy	Literacy Numeracy	Literacy Numeracy	Literacy Numeracy	Literacy Numeracy
Room	М3	E2	S8	M5	M2	T6
Thursday	Discussion	Discussion	Discussion	Discussion	Discussion	Discussion
Room	М3	E2	S8	M5	M2	T6
Friday	Assembly	Assembly	Assembly	Assembly	Assembly	Assembly
Room	Main Hall					



Equipment





Testwood School Uniform



School Blazer

Plain black with School badge on top pocket (compulsory).



School Tie

School ties in house colours must be worn and are obtainable from Skoolkit. At least six stripes should be showing. Prefect ties must show the Testwood School logo.



Shirt/Blouse

Plain white with long sleeves and buttoned to the neck with a plain collar. (Short sleeves are acceptable in the summer) Please note: on formal occasions long sleeves are necessary.



Skirts

Plain black pleated 24" knee length skirt. Short and/or tight skirts are not acceptable for School. Fashion, wrap-over or long skirts are not appropriate. Denim or cord are not allowed.



Trousers

Plain black tailored School trousers. (Fashion trousers, e.g. very tight trousers are not acceptable). Denim or cord are not allowed. Leggings are not allowed.



Shoes

Sensible, black shoes of a suitable style which must fasten securely for safety. Low heels must be worn. Trainers are not to be worn around the School. No pumps, fashion pumps or boots. Suitable footwear should be worn in snowy conditions.

Rewards

Students are rewarded regularly at Testwood School for a wide range of reasons, which may include:

- Contributions to lessons
- Completing a good piece of work in class
- Completing an outstanding piece of homework
- Contributions to extra-curricular
- Helpful to staff or peers

This could be in the form of:

- Achievement points
- Certificate/postcard/letter/phone call home
- Subject badge
- Invitation to reward trip
- Nomination to Headteacher's Tea Party
- REWARD DAY!!!



Reward Day



Sanctions

Students will receive a sanction if they are not following the school rules, which may include:


- Being late to school
- Not completing sufficient classwork or homework
- Unsafe and dangerous behaviour

This could be in the form of:

- Phone call or letter home
- After School Repair
- In serious cases, internal or external exclusion

Please refer to our Behaviour for Learning Policy which is on our website for further clarification.





Punctuality and Attendance

- Children are encouraged to be in school daily by no later than 8.20am in preparation for a 8.30am start to the school day
- Children are set an attendance target of 100% when they arrive in Year 7.
- If your child's attendance drops significantly below this figure then Miss Pope (Attendance Officer) will be in contact to discuss.



Absence Procedures

Child absence due to illness

 Phone through to the front office and inform the school before 9.00am that your child will be absent

Child absence due to medical

 If your child needs to attend a medical appointment then please inform the school via the original appointment letter, a note or phone call. Where possible make appointments outside school hours.

Request for leave of absence

 This can only be granted in exceptional circumstances by Mrs Pitman (Head Teacher)



Truancy Call - automated phone system

- It calls everyone on the pupils contact list, each day if the front office has not been notified of your child's abscence
- 2. Truancy Call will call all numbers every hour until we get a response. If they respond to Truancy Call the phones calls will stop immediately.
- 3. If you notify the school of your child's absence we will stop the phone calls immediately.
- 4. If you leave a message on the school absence line then the calls will be stopped after we have listened to the message this will not be immediately and they may get more truancy call phone calls until we have listened to the voicemail message.



Forms

The following documents are very important and need to be completed and returned by September:

- Data Collection Sheets
 - Personal information that we will keep on your child's file
- Testwood School IT Agreement
 - all pupils and parents need to read and sign
- Policy for the administration of medicines/first aid in school
 - An accurate but brief account of your child's medical condition(s)
 - jwoodruff@testwoodschool.co.uk (matron)



Forms

Off-site Educational Activity Form

- this document ensures we are relevant contact information
- Photo Consent Form
 - gives school permission to use photos across a range of media
- Peripatetic Music Lessons
 - If your child is interested in receiving music lessons at school there is a cost of £180 approx. (10 per term) please collect a letter from your tutor.



Transition Days

- Students will be on hand on the first day to welcome them from 8.20am on the gate and direct them to the main hall
- The attached students will chaperone their tutor group around school to <u>all</u> their lessons during the three days
- They will be able to go down to collect their lunch before the rest of the school



Your aim is to be:



***Ready**

Respectful

Responsible